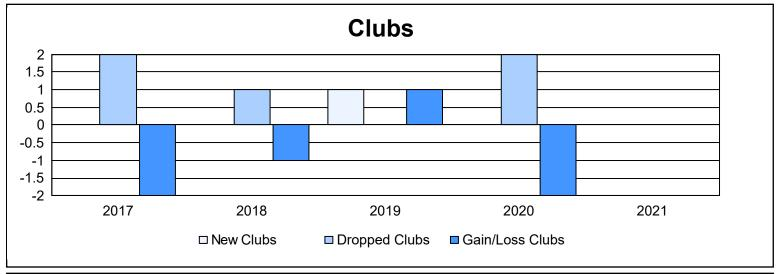
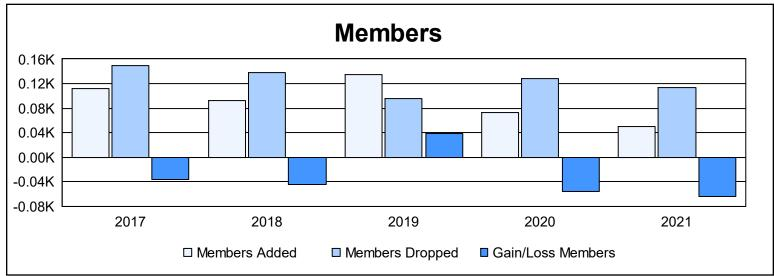
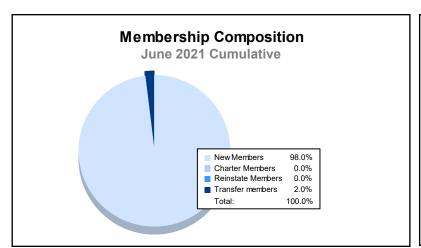
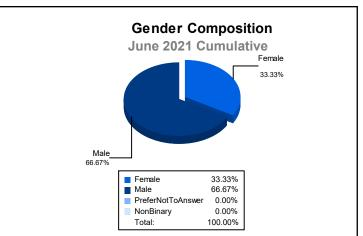
District 11 B2 As of June 2021 Cumulative

Year	New Clubs	Dropped Clubs	Gain/ Loss Clubs	New Members	Charter Members	Reinstate Members	Transfer Members	Total Member Added	Total Members Dropped	Gain/ Loss Members
2016-2017	0	2	-2	101	2	5	4	112	149	-37
2017-2018	0	1	-1	83	0	5	5	93	138	-45
2018-2019	1	0	1	98	22	11	3	134	96	38
2019-2020	0	2	-2	64	0	7	1	72	128	-56
2020-2021	0	0	0	49	0	0	1	50	114	-64
Average	0	1	-1	79	5	6	3	92	125	-33









MBR0065 Page 2 of 2 11/15/2021 2:31:28AM